



TREND/REVERSE TREND +/-18°
SIX BRAKE/STEER PEDAL LOCATIONS



DUAL FOWLER ASSISTED LIFT BACK REST WITH 90° OF ADJUSTABILITY




LARGE STORAGE AREA FOR PATIENT BELONGINGS




SIX I.V. POLE CONFIGURATIONS



ERGONOMICALLY LOCATED O² TANK HOLDER







Standard Features:

- Retractable Fifth wheel provides effortless directional movement and cornering
- 700 lb weight capacity
- O2 storage under bed platform for better ergonomics. No bending over
- Easily store and organize fleets in tight spaces with 4 swiveling wheels
- Dual Cylinder Fowler lift assist on raised back rest
- 8" Tente total locking casters
- 6 Brake/steer pedals
- Dual pedestal lift mechanism
- Trendelenburg/reverse Trendelenburg +/-18°
- Lift/Trendelenburg pedals on both sides
- Fold-down side rails with built in push handles
- 4" standard mattress
- 2 hook removable telescopic I.V. pole
- 6 I.V. pole sockets located on all corners
- Large storage area underneath for patient items
- Full perimeter bumper to protect your walls and fixtures
- 4 restraint belt locations

Optional Features:

- Fold down push handles
- Manual knee gatch
- Manual Fowler